

FIRE DEPARTMENT GUIDE



Camp I Am Me by Illinois Fire Safety Alliance

426 W. Northwest Highway Mount Prospect, IL 60056 (847) 390-0911 | www.IFSA.org



Office of the Illinois State Fire Marshal

1035 Stevenson Drive Springfield, IL 62704 (217) 785-0969 | www.sfm.illinois.gov



This guide has been designed to provide instruction to fire department personnel on how to successfully request, install, and document smoke alarms for Illinois fire department installation programs.

PROGRAM OVERVIEW:

"Be Alarmed!" is a fire safety education and smoke alarm installation program administered cooperatively between Camp I Am Me (CIAM) by Illinois Fire Safety Alliance and the Office of the Illinois State Fire Marshal (OSFM). The program distributes fire safety education materials and 10-year sealed battery smoke alarms to fire departments in the state of Illinois. The fire departments then deliver the education and install smoke alarms in at-risk homes within their communities while recording data for reporting purposes. Both the educational materials and smoke alarms are provided to fire departments at no cost as a result of funding from both the CIAM and OSFM.

PURPOSE & OBJECTIVES:

The program was developed to educate Illinois residents on the dangers of fire in the home and how to prevent fires from occurring in the home, as well as to ensure there are working smoke alarms properly installed in homes. By providing 10-year sealed battery smoke alarms, it ensures that the power source cannot be removed from the unit and, if properly maintained, will last the life of the device.

The program seeks to:

- 1. Educate Illinois residents, young and old, on home fire safety and prevention methods,
- 2. Reduce the number of fire-related injuries in Illinois,
- 3. Reduce the number of fire-related deaths in Illinois, and
- 4. Identify the reason for non-working smoke alarms in Illinois homes.



PROGRAM DETAILS:

- Only 10-year sealed lithium battery operated smoke alarms will be utilized and distributed to fire departments .
- 24 alarms will be provided to fire departments per request.
- Smoke alarms are required to be installed in resident homes distributing or giving away the alarms by fire departments is prohibited.
- Smoke alarm informational pamphlets, home fire safety checklists, and home fire escape plans will be provided to fire departments - educational materials which must be provided to the home residents.
- Fire departments will record and submit installation survey data via the Be Alarmed! web portal upon completion of installations.
- Additional requested smoke alarms will not be permitted to fire departments until
 the previously received batch (24 alarms) are installed and installation surveys have
 been submitted.

ELIGIBILITY REQUIREMENTS:

This program is available to fire departments located in the state of Illinois. Fire departments must be able to:

- Provide documentation demonstrating that a smoke alarm installation program is in place upon requesting alarms through this program.
- Acknowledge the program Release from Liability language.
- Submit installation survey data within 10 days of completing a home installation.
- Educate the homeowners on smoke alarm maintenance, fire safety, and fire escape planning when installing smoke alarms.



PROGRAM PARTICIPATION:

If the program eligibility requirements are able to be met by the fire department:

- 1) Visit www.IFSA.org/alarms to review program details and to complete the program registration form.
- 2) Fire departments requesting alarms for the first time through this program will be required to provide documentation demonstrating that a department smoke alarm installation program is in place. This documentation will not be required when requesting future alarms.
- 3) OSFM will ship 24 10-year sealed battery smoke alarms, 12 Smoke Alarm Informational Pamphlets, 12 Home Fire Safety Checklist & Home Fire Escape Plan documents, and 12 generic Installation Survey form documents.
- 4) Upon installation of alarms in homes and the education on fire safety to residents, the reporter will document the visit using the Be Alarmed! web portal. Complete all of the required fields and take detailed notes to ensure that each visit has been successfully documented. Be sure that an Installation Survey Form is submitted for each property where a smoke alarm installation has been conducted.

The web portal can be accessed at <u>alarms.ifsa.org</u>.

- 5) The web portal will maintain all records for the participating fire department. Additional detail can be requested from Camp I Am Me if needed.
- 6) When 20 of the 24 smoke alarms received by the fire department have been successfully installed and the required data has been submitted via the web portal, fire departments will have the ability to request additional smoke alarms and educational materials. Requests will not be processed if previous smoke alarm installation data has not been properly submitted.



FREQUENTLY ASKED QUESTIONS:

- Q How many smoke alarms can a fire department request?
- A 24 smoke alarms will be provided to fire departments per request. Once 20 of the 24 smoke alarms have been successfully installed and the required data has been submitted via the web portal, fire departments may request an additional 24 alarms.
- Q We would like to hand out your smoke alarms at our open house and at other community events. Is this okay?
- A No, any smoke alarms received from the Be Alarmed! Smoke Alarm Installation Program must be installed in homes by the participating fire department.
- Q How quickly do we need to install the smoke alarms after receiving them?
- A Fire Departments are expected to have the smoke alarms installed within three (3) months of receiving them. If fire departments do not record the installation data within three months of receiving the smoke alarms, the fire departments may be asked to return the smoke alarms.
- Q How many smoke alarms can I install per home?
- A Fire departments are able to install as few or as many smoke alarms per home as they desire. It is recommended that the number of smoke alarms installed per home be noted in the fire department's Installation Program information packet and that it remain consistent from home to home.
- Q How do I know what information to record on the Installation Survey Form?
- A All fields on the Installation Survey Form (via the web portal) are required to be completed by the fire department. The form cannot be formally submitted electronically if any fields are left blank.

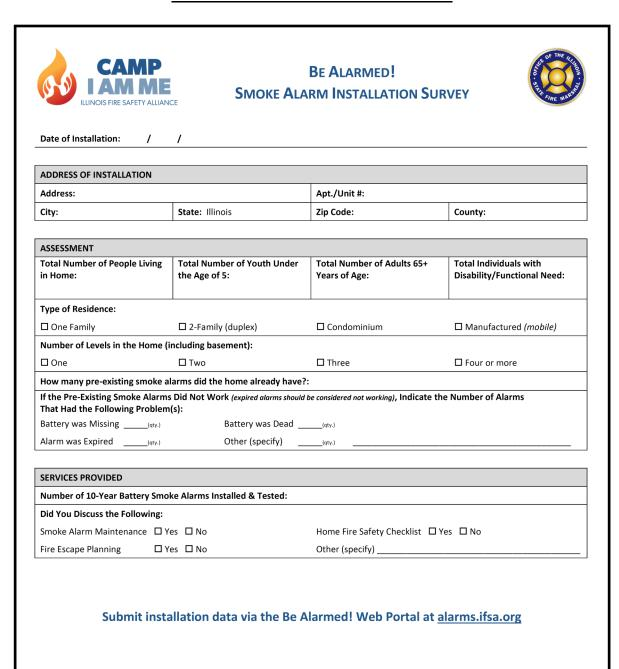


FREQUENTLY ASKED QUESTIONS (CONTINUED):

- Q Can fire departments charge residents for the smoke alarms and home installations.
- A Fire departments are not permitted to charge for providing smoke alarms received from the Be Alarmed! Smoke Alarm Installation Program.
- Q We have apartment complex managers and landlords requesting smoke alarms be installed in their properties. Is this okay?
- A No, as a business owner, they must supply and install their own smoke alarms for their tenants. The smoke alarms received from the Be Alarmed! Program are for homeowners only.
- Q If I have questions about the program, who can I speak to?
- A Fire departments are encouraged to contact either Camp I Am Me by Illinois Fire Safety Alliance at 847-390-0911/<u>ifsa@ifsa.org</u> or the Office of the Illinois State Fire Marshal Division of Fire Service Outreach at 217-558-6743.



SMOKE ALARM INSTALLATION SURVEY



Camp I Am Me by Illinois Fire Safety Alliance

426 W. Northwest Highway, Mount Prospect, IL 60056 (847) 390-0911 | www.IFSA.org Office of the Illinois State Fire Marshal 1035 Stevenson Drive, Springfield, IL 62704 (217) 558-6743 | www.sfm.illinois.gov



SMOKE ALARM INSTALLATION GUIDE



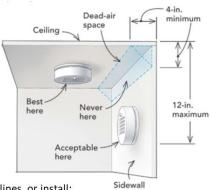
BE ALARMED! SMOKE ALARM INSTALLATION GUIDE

ABOUT THE SMOKE ALARMS:

- Ionization smoke alarm with 10-year concealed battery
- Included: Mounting bracket, 2 wall screws, 2 anchors, maintenance guide
- Test Button (test monthly)
- Hush Button (use only in case of nuisance alarm)
- No battery replacement
- Replace entire unit every 10 years







1ST - INSTALL ALARM(S):

- Follow fire department installation program guidelines, or install:
 - In every sleeping area.
 - · Outside of every sleeping area.
 - On every level of the home (including basement).
 - On the ceiling or high on a wall.
 - Not within 3 feet of windows, doors, vents, ceiling fans, or bathrooms.
 - Not within 15 feet of cooking appliances.
- Use wall screws to mount bracket to wall.
- Place alarm on bracket and twist clockwise (alarm will sound).

2ND - EDUCATE THE RESIDENT(S):

- Show how to test the alarm (should be tested monthly).
- Provide the resident with the Smoke Alarms & Your Safety Trifold.
- Review the Home Fire Safety Checklist & Home Fire Escape Plan documents with the resident.

3RD - RECORD THE INSTALLATION(S)

• Record and submit the installation data via the Be Alarmed! web portal.







SMOKE ALARMS & YOUR SAFETY! TRIFOLD







HOME FIRE SAFETY CHECK LIST



HOME FIRE SAFETY CHECK LIST





Be Sure Smoke Alarms are:

- $\hfill \square$ Installed on every level of your home, including the basement
- □ Inside and outside of every sleeping area for added protection
- □ Tested each month, by simply pressing the "Test" button
- □ Replaced if they are more than 10 years old

Nearly 60% of home fire deaths result from fires in homes with no smoke alarms or no working smoke alarms!





Remain in the kitchen while frying, grilling, boiling, or simmering food.

Never leave your cooking unattended.



Keep children, pets, and flammable materials at least three feet from any heat source (fire places, space heaters, stoves, etc.).



Turn off the stove if you are going to leave the room for any reason.



Blow out all candles if you need to leave the room or go to bed. Never leave lit candles unattended.



Smokers should always choose to smoke outside.

Many home fire deaths are a result of accidental cigarette fires.



Always clean the lint filter before each load when using the dryer.



Make sure all major appliances (i.e. refrigerator, dryer, washer, stove) are plugged directly into appropriate outlets.



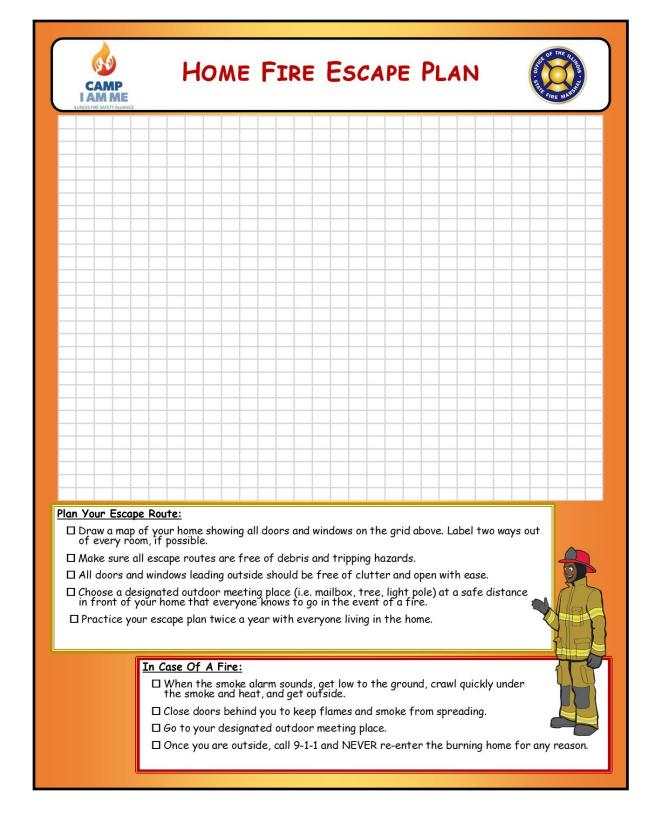
Be sure to use the recommended light bulb wattage for all light fixtures.

Smoke alarms installed by the fire department are from the "Be Alarmed!" Smoke Alarm Installation Program, administered by Camp I Am Me by Illinois Fire Safety Alliance and the Office of the Illinois State Fire Marshal.

For additional home fire safety and prevention tips, visit www.IFSA.org.



HOME FIRE ESCAPE PLAN





ADDITIONAL RESOURCES

Camp I Am Me by Illinois Fire Safety Alliance Educational Programs & Resources <u>www.ifsa.org/prevention-resources</u>

National Fire Protection Association Planning & Implementing Successful Smoke Alarm Installation Program

<u>www.nfpa.org/Public-Education/By-topic/Smoke-alarms/Installing-and-maintaining-smoke-alarms</u>

National Fire Protection Association Smoke Alarm Toolkit

<u>www.nfpa.org/public-education/resources/education-programs/community-tool-kits/</u> keeping-your-community-safe-and-sound

National Fire Protection Association Rolf H. Jensen Memorial Public Education Grant www.nfpa.org/jensen

National Fire Protection Association Remembering When Program www.nfpa.org/rememberingwhen

Office of the Illinois State Fire Marshal Information for Individuals www2.illinois/gov/sites/sfm/lam/Individual

U.S. Fire Administration Fire Prevention and Public Education www.usfa.fema.gov/prevention/

Vision 20/20 Home Safety Visit Guide & Video strategicfire.org/resources/home-safety-visit-quide/